

Robert Dylina

Manager/Senior Loan Officer, Envoy Mortgage NMLS #967879 53 W Alexander Ave Merced, CA 95348

Calm Week to End Not-So-Calm Year

While this week was uneventful and while 2022 was more volatile in terms of movement in the housing/mortgage market, we can still reflect on 2023 as a year of extremes.

Incidentally, that thesis is supported by some of the only economic data released this week. Pending Home Sales came out perfectly unchanged from last month, but still at the lowest levels in a long time (not counting the 2020 lockdowns). Note that most of the move down to these lows occurred in 2022, before extending just a bit more in 2023.



It's a similar story for interest rates. 2022 was marked by the largest change in mortgage rates in a single year since 1981, but 2023 took the outright levels just a bit higher.

Office: 209-233-0121 Mobile: 209-233-0121 rdylina@gmail.com View My Website

National Average Mortgage Rates 30 Year Fixed Rate Mortgage National Average: 7.85 7.50 7.14 6.79 larketNewsletters.com Oct 23 Dec 23 Aug 23 Mar 24 Rate Change Points arteas Nous Daily

| Mortgage News I | Jally | | |
|-------------------|-------|-------|------|
| 30 Yr. Fixed | 7.09% | +0.07 | 0.00 |
| 15 Yr. Fixed | 6.56% | +0.03 | 0.00 |
| 30 Yr. FHA | 6.62% | +0.07 | 0.00 |
| 30 Yr. Jumbo | 7.35% | +0.04 | 0.00 |
| 5/1 ARM | 7.30% | +0.06 | 0.00 |
| Freddie Mac | | | |
| 30 Yr. Fixed | 7.02% | -0.42 | 0.00 |
| 15 Yr. Fixed | 6.28% | -0.48 | 0.00 |
| Rates as of: 5/17 | | | |

Market Data

| | Price / Yield | Change |
|--------------------------------|---------------|---------|
| MBS UMBS 6.0 | 100.40 | -0.15 |
| MBS GNMA 6.0 | 100.78 | +0.04 |
| 10 YR Treasury | 4.4223 | +0.0454 |
| 30 YR Treasury | 4.5610 | +0.0549 |
| Pricing as of: 5/17 5:59PM EST | | |

Recent Housing Data

| | | Value | Change |
|-------------------------|--------|-------|---------|
| Mortgage Apps | May 15 | 198.1 | +0.51% |
| Building Permits | Mar | 1.46M | -3.95% |
| Housing Starts | Mar | 1.32M | -13.15% |
| New Home Sales | Mar | 693K | +4.68% |
| Pending Home Sales | Feb | 75.6 | +1.75% |
| Existing Home Sales | Feb | 3.97M | -0.75% |
| Builder Confidence | Mar | 51 | +6.25% |

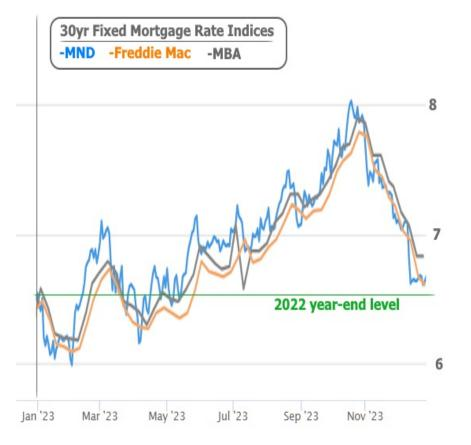
© 2024 MBS Live, LLC. - This newsletter is a service of <u>MarketNewsletters.com</u>.

The interest rates provided in this newsletter are national averages from independent data sources. Rate/APR terms may differ from those listed above based on the creditworthiness of the borrower. All information provided "as is" for informational purposes only, not intended for trading purposes or financial advice.

Read or subscribe to my newsletter online at: http://mortgageratesupdate.com/robertdylina-update



On a more hopeful note, 2023 may end up being remembered not only for the extremes, but also by the start of the potential shift in rates and housing metrics. Strikingly, by the end of the year, mortgage rates nearly made it back to levels seen at the end of 2022.



© 2024 MBS Live, LLC. - This newsletter is a service of MarketNewsletters.com.

The interest rates provided in this newsletter are national averages from independent data sources. Rate/APR terms may differ from those listed above based on the creditworthiness of the borrower. All information provided "as is" for informational purposes only, not intended for trading purposes or financial advice.

Read or subscribe to my newsletter online at: <u>http://mortgageratesupdate.com/robertdylina-update</u>

It was a similar story for the broader bond market, as seen in 10yr Treasury yields below. Stocks, meanwhile, mostly moved higher.

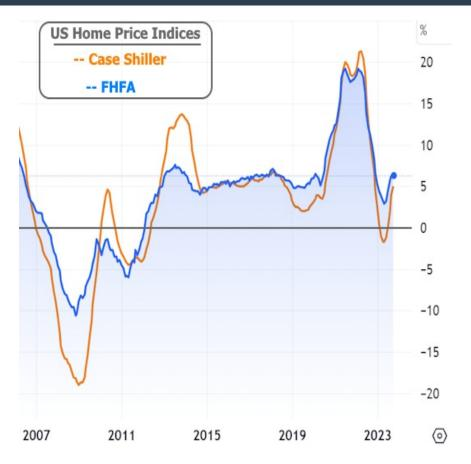


In terms of home prices, 2023 was notable in that Case Shiller's price index hit negative territory in year-over-year terms, but more notable because forecasts called for deeper, longer-lasting losses in late 2022. In other words, there's been an impressive ability to hold ground, even if a lot of the credit goes to a lack of inventory and a low transaction count.

© 2024 MBS Live, LLC. - This newsletter is a service of MarketNewsletters.com.

The interest rates provided in this newsletter are national averages from independent data sources. Rate/APR terms may differ from those listed above based on the creditworthiness of the borrower. All information provided "as is" for informational purposes only, not intended for trading purposes or financial advice.

Read or subscribe to my newsletter online at: http://mortgageratesupdate.com/robertdylina-update



It will be interesting to see how the inventory situation is impacted by lower interest rates (IF rates are able to continue moving lower). That's a big and important "IF." It will be resolved by economic data in the first quarter of 2023. The first batch of important data arrives next week with several key reports starting Wednesday. Friday's jobs report is the most important report.

Subscribe to my newsletter online at: http://mortgageratesupdate.com/robertdylina-update

Recent Economic Data

| Date | Event | Actual | Forecast | Prior |
|------------------|---|--------|----------|-------|
| Tuesday, Dec 26 | | | | |
| 9:00AM | Oct FHFA Home Price Index m/m (%) | 0.3% | | 0.6% |
| 9:00AM | Oct FHFA Home Prices y/y (%) | 6.3% | | 6.1% |
| 9:00AM | Oct CaseShiller 20 mm nsa (%) | 0.1% | | 0.2% |
| 9:00AM | Oct Case Shiller Home Prices-20 y/y (%) | 4.9% | 4.9% | 3.9% |
| Thursday, Dec 28 | | | | |
| 8:30AM | Dec/23 Jobless Claims (k) | 218K | 210K | 205K |
| 8:30AM | Nov Wholesale inventories mm (%) | -0.2% | | -0.4% |
| 10:00AM | Nov Pending Home Sales (%) | 0% | 1% | -1.5% |
| Friday, Dec 29 | | | | |
| 9:45AM | Dec Chicago PMI | 46.9 | 51 | 55.8 |
| Tuesday, Jan 02 | | | | |



No Stars = Insignificant

- Important 📩
- ★★ Very Important

© 2024 MBS Live, LLC. - This newsletter is a service of MarketNewsletters.com.

The interest rates provided in this newsletter are national averages from independent data sources. Rate/APR terms may differ from those listed above based on the creditworthiness of the borrower. All information provided "as is" for informational purposes only, not intended for trading purposes or financial advice.

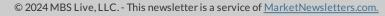
Read or subscribe to my newsletter online at: <u>http://mortgageratesupdate.com/robertdylina-update</u>

| Date | Event | Actual | Forecast | Prior |
|------------------|------------------------------|---------|----------|--------|
| 9:45AM | Dec S&P Global Manuf. PMI | 47.9 | 48.2 | 49.4 |
| Wednesd | Wednesday, Jan 03 | | | |
| 7:00AM | Dec/29 MBA Purchase Index | 140.7 | | 148.7 |
| 7:00AM | Dec/29 MBA Refi Index | 358.2 | | 437.6 |
| 10:00AM | Dec ISM Manufacturing PMI | 47.4 | 47.1 | 46.7 |
| 10:00AM | Nov USA JOLTS Job Openings | 8.79M | 8.85M | 8.733M |
| 2:00PM | FOMC Minutes | | | |
| Thursday, Jan 04 | | | | |
| 7:30AM | Dec Challenger layoffs (k) | 34.817K | | 45.51K |
| 8:15AM | Dec ADP jobs (k) | 164K | 115K | 103K |
| 8:30AM | Dec/30 Jobless Claims (k) | 202K | 216K | 218K |
| Friday, Jan 05 | | | | |
| 8:30AM | Dec Non Farm Payrolls | 216K | 170K | 199K |
| 8:30AM | Dec Unemployment rate mm (%) | 3.7% | 3.8% | 3.7% |
| 10:00AM | Dec ISM N-Mfg PMI | 50.6 | 52.6 | 52.7 |

Quality, Experience, and Expertise

I advise clients on some of the most important financial decisions of their lives. A mortgage, either as a home or an investment, should be a very calculated and educated decision. That's where I come in. I service all of California, so if you have a mortgage need please contact me.

Robert Dylina



The interest rates provided in this newsletter are national averages from independent data sources. Rate/APR terms may differ from those listed above based on the creditworthiness of the borrower. All information provided "as is" for informational purposes only, not intended for trading purposes or financial advice.

Read or subscribe to my newsletter online at: <u>http://mortgageratesupdate.com/robertdylina-update</u>