

Matt Stout
Loan Originator, Consumers Financial Mortgage
NMLS# 248427
2834 S Highland Dr Salt Lake City, UT 84106

Mobile: 801-599-5363

greenteam@icansavemoney.com

View My Website

Most Serious Move Higher For Rates in Over a Year

Following last week's announcement from the European Central Bank, the **tone** in rates markets has **shifted**. This time around, it's less about the fear of a potential Fed hike and more about the risk that central banks won't be able to keep longer term rates low forever.

Right now, the **driving force** behind ultra-low long-term rates is central bank bond buying. Even in the US, despite the absence of an official quantitative easing (QE) program, the Fed continues reinvesting the money it receives each month from the mortgages it bought during the the 3 previous QE programs.

Europe and Japan's central banks are **still expanding** their balance sheets. That means they're **pumping new money** into the financial system. Currently, the primary vehicle for this money creation is the purchase of bonds (similar to the Fed's QE programs). This is great for mortgage rates because higher demand for bonds results in lower rates, and central banks are a HUGE source of demand!

But as of late last week, **investors began to worry** that Europe and Japan might be reaching an inflection point where their conversations shift from "should we buy even more bonds?" to "maybe we can get away with buying fewer bonds."

The catalysts were twofold, at least. **First of all**, European Central Bank President Mario Draghi avoided his typical level of reassurance regarding asset purchases and easy money. In separate news, Japanese officials expressed concerns over the efficacy of their central bank's easy money policies.

Speculation is increasing that both banks may run out of bonds to buy, ushering a shift from "monetary accommodation" (easy money from central banks) to "fiscal stimulus" (government programs intended to help their respective economies). The latter is bad for financial markets (including rates) in the short term, because it doesn't involve the creation of new money.

These bigger-picture considerations mean that this week's volatility in rates has much less to do with Fed rate hike fears (which had been a key consideration in recent weeks). In fact, rate hike expectations have decreased, even as 10yr Treasury yields (the best proxy for big-picture momentum in longer-term rates like mortgages) have risen.

National Average Mortgage Rates



	Rate	Change	Points
Mortgage News I	Daily		
30 Yr. Fixed	7.09%	+0.07	0.00
15 Yr. Fixed	6.56%	+0.03	0.00
30 Yr. FHA	6.62%	+0.07	0.00
30 Yr. Jumbo	7.35%	+0.04	0.00
5/1 ARM	7.30%	+0.06	0.00
Freddie Mac			
30 Yr. Fixed	7.02%	-0.42	0.00
15 Yr. Fixed	6.28%	-0.48	0.00
Rates as of: 5/17			

Market Data

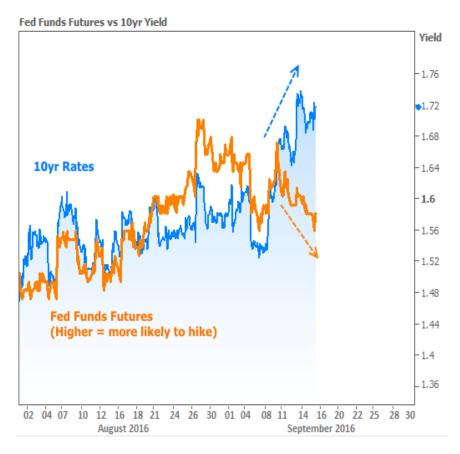
	Price / Yield	Change
MBS UMBS 6.0	100.40	-0.15
MBS GNMA 6.0	100.78	+0.04
10 YR Treasury	4.4223	+0.0454
30 YR Treasury	4.5610	+0.0549
Pricing as of: 5/17 5:59PM EST		

Recent Housing Data

		Value	Change
Mortgage Apps	May 15	198.1	+0.51%
Building Permits	Mar	1.46M	-3.95%
Housing Starts	Mar	1.32M	-13.15%
New Home Sales	Mar	693K	+4.68%
Pending Home Sales	Feb	75.6	+1.75%
Existing Home Sales	Feb	3.97M	-0.75%
Builder Confidence	Mar	51	+6.25%

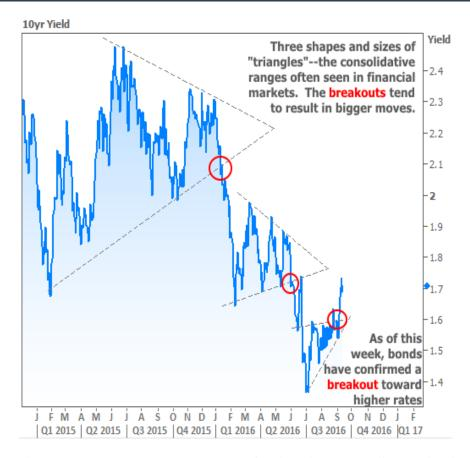
© 2024 MBS Live, LLC. - This newsletter is a service of MarketNewsletters.com.

The interest rates provided in this newsletter are national averages from independent data sources. Rate/APR terms may differ from those listed above based on the creditworthiness of the borrower. All information provided "as is" for informational purposes only, not intended for trading purposes or financial advice.



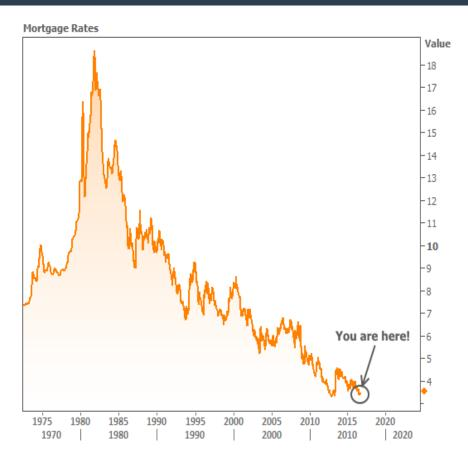
The move in rates is serious. It fits a pattern that some market watchers refer to as a "triangle breakout." The term comes from the lines that can be drawn along the highs and lows of any chart. When those lines converge, prices or yields are consolidating--moving closer together. Such consolidations are often followed by more substantial moves, be they higher or lower.

The thinking is that markets are either finally making a decision after a period of indecisiveness, or simply that they've finally spent enough time finding their footing from the last major move that they're ready for the next one. **Unfortunately** for rates, the current triangle is being broken on the upper line.



There are **two great sources of perspective** though. First of all, consider the depth of the last "triangle breakout" earlier this year. Rates didn't cover too much ground before changing course. In other words, the fact that we're breaking toward higher rates doesn't mean rates have to go significantly higher. It merely identifies the current trend.

The other source of perspective is pretty simple, and it has to do with where we are in the biggest of pictures:



Housing News and Economic Data

It was a light week for economic data until Thursday. Multiple reports were released with the most significant--**Retail Sales**-coming in at -0.3 versus a median forecast of -0.1. Odds for a Fed rate hike decreased further following the data, but that wasn't much consolation to mortgage rates, for the reasons discussed above.

In news off the beaten path, CoreLogic highlighted the the interesting phenomenon of **lower-FICO borrowers** increasingly moving away from urban areas.

Next week's **focal point** will be Wednesday's Federal Reserve Announcement. Again, the Fed is not expected to hike rates (although it is technically a possibility), but markets will be very interested to see what Yellen has to say in the press conference following the announcement. Also potentially significant are the updated economic projections from Fed members, released with the announcement at 2pm.

Subscribe to my newsletter online at: http://mortgageratesupdate.com/mattstoutmortgagenavigator

Recent Economic Data

Date	Event	Actual	Forecast	Prior
Monday, S	Sep 12			
1:00PM	3-Yr Note Auction (bl)	24		
Wednesday, Sep 14				
8:30AM	Aug Import prices mm (%)	-0.2	-0.1	0.1

Event Importance:

No Stars = Insignificant

Low

Moderate

Important

Very Important

© 2024 MBS Live, LLC. - This newsletter is a service of MarketNewsletters.com.

The interest rates provided in this newsletter are national averages from independent data sources. Rate/APR terms may differ from those listed above based on the creditworthiness of the borrower. All information provided "as is" for informational purposes only, not intended for trading purposes or financial advice.

Date	Event	Actual	Forecast	Prior
8:30AM	Aug Export prices mm (%)	-0.8	0.1	0.2
Thursday,	Sep 15			
8:30AM	Sep Philly Fed Business Index	12.8	1.0	2.0
8:30AM	Aug Retail sales mm (%)	-0.3	-0.1	0.0
8:30AM	Sep NY Fed manufacturing	-1.99	-1.00	-4.21
8:30AM	Aug Producer Prices (%)	0.0	0.1	-0.4
8:30AM	w/e Initial Jobless Claims (k)	260	263	259
9:15AM	Aug Industrial output mm (%)	-0.4	-0.3	0.7
9:15AM	Aug Capacity utilization mm (%)	75.5	75.7	75.9
10:00AM	Jul Business inventories mm (%)	0.0	0.1	0.2
Friday, Sep	p 16			
8:30AM	Aug CPI mm, sa (%)	+0.2	0.1	0.0
8:30AM	Aug Core CPI yy, nsa (%)	+2.3	2.2	2.2
10:00AM	Sep Consumer Sentiment Prelim	89.8	90.8	89.8
Monday, S	ep 19			
10:00AM	Sep NAHB housing market indx	65	60	60
Tuesday, S	ep 20			
8:30AM	Aug Housing starts number mm (ml)	1.142	1.190	1.211
8:30AM	Aug Building permits: number (ml)	1.139	1.170	1.144
Wednesda	ay, Sep 21			
2:00PM	N/A FOMC rate decision (%)	0.25-0.50	0.375	0.375
Thursday,	Sep 22			
9:00AM	Jul Monthly Home Price mm (%)	0.5		0.2
10:00AM	Aug Existing home sales (ml)	5.33	5.45	5.39
Wednesda	ay, Oct 12			
1:00PM	10-yr Note Auction (bl)	20		
Thursday,	Oct 13			
1:00PM	30-Yr Bond Auction (bl)	12		

The interest rates provided in this newsletter are national averages from independent data sources. Rate/APR terms may differ from those listed above based on the creditworthiness of the borrower. All information provided "as is" for informational purposes only, not intended for trading purposes or financial advice.

Getting a mortgage doesn't have to be painful!

I call myself a Mortgage Navigator because I feel it is my duty to give you the best information possible, not matter what! I love making homebuyers homeowners! I've been a mortgage broker for 29 years and compare options from multiple lenders, delivering 5 ? rates & service. Combined with my goal based mortgage planning, my desire is to help people make the best mortgage decisions while making the process less annoying and more fun. Not sure where to start?.. give me a call at 800-340-5465 or visit www.lcanSaveMortgage to find your best options today. Be sure to check out my YouTube channel link below for more helpful mortgage information.

Matt Stout

