

Matt Stout

Loan Originator, Consumers Financial Mortgage NMLS# 248427 2834 S Highland Dr Salt Lake City, UT 84106 Mobile: 801-599-5363 greenteam@icansavemoney.com View My Website

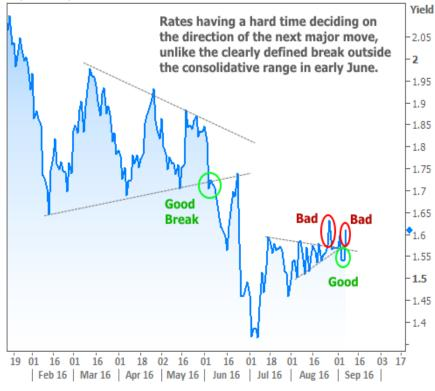
The Not So Secret Driving Force Behind Mortgage Rate Movement

Have you ever wondered if there was some secret force driving a majority of market movement? Trust those instincts. There really is one elephant in the room when it comes to market movement, and it's not so secret! In fact, there are **several sightings** just this week.

In the previous newsletter, we examined several examples of "consolidating ranges" in interest rates. These ranges create a series of **lower highs and higher lows** in rates. If we draw lines along those highs and lows, they eventually converge.

Conventional market wisdom holds that rates tend to make **bigger moves** when they break out of these patterns. Early June was a classic example (as seen in the following chart). But the more recent example is having a hard time making up its mind.

10yr Treasury Yield



National Average Mortgage Rates



Rate Change Points Mortgage News Daily 30 Yr. Fixed 7.09% +0.07 0.00 15 Yr. Fixed 6.56% +0.030.00 30 Yr. FHA 6.62% +0.07 0.00 30 Yr. Jumbo +0.04 7.35% 0.00 5/1 ARM 7.30% +0.060.00 **Freddie Mac** 30 Yr. Fixed 7.02% -0.42 0.00 15 Yr. Fixed 6.28% -0.48 0.00 Rates as of: 5/17

Market Data

	Price / Yield	Change
MBS UMBS 6.0	100.40	-0.15
MBS GNMA 6.0	100.78	+0.04
10 YR Treasury	4.4223	+0.0454
30 YR Treasury	4.5610	+0.0549
Pricing as of: 5/17 5:59PM EST		

Recent Housing Data

		Value	Change
Mortgage Apps	May 15	198.1	+0.51%
Building Permits	Mar	1.46M	-3.95%
Housing Starts	Mar	1.32M	-13.15%
New Home Sales	Mar	693K	+4.68%
Pending Home Sales	Feb	75.6	+1.75%
Existing Home Sales	Feb	3.97M	-0.75%
Builder Confidence	Mar	51	+6.25%

© 2024 MBS Live, LLC. - This newsletter is a service of <u>MarketNewsletters.com</u>.

The interest rates provided in this newsletter are national averages from independent data sources. Rate/APR terms may differ from those listed above based on the creditworthiness of the borrower. All information provided "as is" for informational purposes only, not intended for trading purposes or financial advice.

To be sure, there are **never any sure bets** when it comes to how a particular market pattern will play out. If rates always did what they did in June, traders would always bet accordingly and no one would make money. It's not uncommon to see several breakout attempts before markets finally figure it out and commit to move substantially higher or lower.

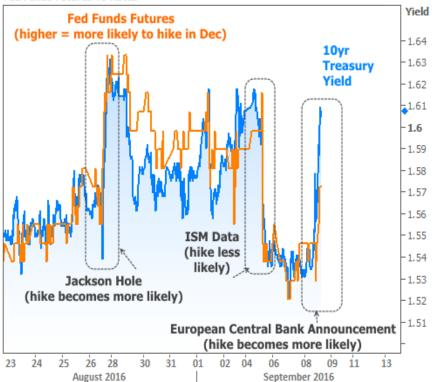
While we can't be sure of the direction of the next move, we can **unequivocally know what will cause it:** "monetary policy of the world's major central banks." This is not-so-secret market mover refers to the rate-setting and bond buying programs of the big central banks like the Fed, the ECB (European Central Bank), and the BOJ (Bank of Japan). Collectively, this is the only game in town when it comes to any major change in interest rates.

For instance, if news comes out that makes investors think the Fed is more likely to hike rates in the **future**, interest rates move higher in the **present**! If data comes out that makes investors think the Fed will have to hold off, rates move lower immediately!

Even if it's the European Central Bank that hints at a decreased willingness to prolong its bond buying program (which could be several months in the future), interest rates in the US can feel the **immediate** need to move higher in anticipation of decreased long-term bond-buying demand (greater demand for bonds causes bond prices to rise and yields/rates to fall).

In fact, several of these factors are causing volatility for rates this week. Exceptionally weak economic data on Tuesday (ISM Non-Manufacturing) led markets to abruptly adjust Fed rate hike expectations. Then on Thursday, the ECB did indeed hint at a decreased willingness to extend its bond buying program. The **effect on interest rates was plain to see**, as was the correlation with Fed rate hike expectations.

The following chart shows those rate hike expectations along with 10yr Treasury yields (the best proxy for momentum in longer-term interest rates like mortgages).



Fed Funds Futures Vs Rates

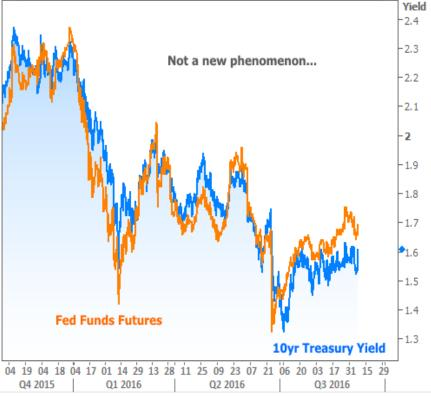
This is **not** a new or isolated phenomenon. A quick look at a longer-term chart quite clearly shows the extent to which interest rates have been generally transfixed by Fed rate hike expectations.

© 2024 MBS Live, LLC. - This newsletter is a service of MarketNewsletters.com.

The interest rates provided in this newsletter are national averages from independent data sources. Rate/APR terms may differ from those listed above based on the creditworthiness of the borrower. All information provided "as is" for informational purposes only, not intended for trading purposes or financial advice.

Read or subscribe to my newsletter online at: http://mortgageratesupdate.com/mattstoutmortgagenavigator





While there is **always** plenty to see and discuss when it comes to financial markets, and while certain events may seem extra important at the time, it's good to remember that interest rate movement all comes back to central bank expectations.

An important caveat here is that "expectations" are very different from actual central bank rate changes. For instance, mortgage rates and Treasury yields **fell AFTER** the Fed hiked rates in late 2015. But rates had risen in the previous 10 months! Incidentally, Fed members were increasingly talking about their desire to hike rates during that 10 month time frame. In other words, it was the increased rate hike expectations that caused the rise in mortgage/Treasury rates, rather than the actual Fed Funds Rate hike in December.

Housing-Specific News

With the shorter post-holiday week, there hasn't been much by way of substantial housing-specific news. Black Knight's Mortgage Monitor showed originations at a 3-year high in the second quarter, with a substantial jump in both purchases and refis.

CoreLogic released its latest Home Price Index. The results were positive, suggesting that **prices may not be decelerating** quite as quickly as the firm suggested last month. Even so, CoreLogic is calling for an annual increase of 5.4 percent over the next 12 months--a modest deceleration from the current 6.0 percent pace.

Fannie Mae's Home Purchase Sentiment Index fell slightly in August after hitting survey highs in July. There were **notable changes** both in the amount of respondents who think home prices will go up in the next 12 months as well as those who think it's a good time to sell.

Subscribe to my newsletter online at: http://mortgageratesupdate.com/mattstoutmortgagenavigator

Recent Economic Data

Event Importance:

No Stars = Insignificant

© 2024 MBS Live, LLC. - This newsletter is a service of MarketNewsletters.com.

The interest rates provided in this newsletter are national averages from independent data sources. Rate/APR terms may differ from those listed above based on the creditworthiness of the borrower. All information provided "as is" for informational purposes only, not intended for trading purposes or financial advice.

Read or subscribe to my newsletter online at: http://mortgageratesupdate.com/mattstoutmortgagenavigator

1				
Date	Event	Actual	Forecast	Prior
Tuesday,	Sep 06			
10:00AM	Aug ISM N-Mfg PMI	51.4	55.0	55.5
10:00AM	Aug ISM N-Mfg Bus Act	51.8	58.8	59.3
Wedneso	lay, Sep 07			
7:00AM	w/e Mortgage Market Index	549.9		545.2
Thursday	r, Sep 08			
8:30AM	w/e Initial Jobless Claims (k)	259	265	263
Friday, S	ep 09			
10:00AM	Jul Wholesale inventories mm (%)	0.0	0.0	0.0
10:00AM	Jul Wholesale sales mm (%)	-0.4	0.2	1.9
Monday,	Sep 12			
1:00PM	3-Yr Note Auction (bl)	24		
Tuesday,	Sep 13	1		
12:00AM	Roll Date - Fannie Mae 30YR, Freddie Mac 30YR			
Wednesd	lay, Sep 14	1		
8:30AM	Aug Import prices mm (%)	-0.2	-0.1	0.1
8:30AM	Aug Export prices mm (%)	-0.8	0.1	0.2
Thursday	, Sep 15			
8:30AM	Sep Philly Fed Business Index	12.8	1.0	2.0
8:30AM	Aug Retail sales mm (%)	-0.3	-0.1	0.0
8:30AM	Sep NY Fed manufacturing	-1.99	-1.00	-4.21
8:30AM	Aug Producer Prices (%)	0.0	0.1	-0.4
8:30AM	Aug Core Producer Prices MM (%)	+0.1	0.1	-0.3
9:15AM	Aug Industrial output mm (%)	-0.4	-0.3	0.7
9:15AM	Aug Capacity utilization mm (%)	75.5	75.7	75.9
10:00AM	Jul Business inventories mm (%)	0.0	0.1	0.2
Friday, S	ep 16			
8:30AM	Aug CPI mm, sa (%)	+0.2	0.1	0.0
8:30AM	Aug Core CPI index, sa	248.34		247.71
10:00AM	Sep Consumer Sentiment Prelim	89.8	90.8	89.8
Wedneso	lay, Oct 12			
1:00PM	10-yr Note Auction (bl)	20		
Thursday	v, Oct 13			
1:00PM	30-Yr Bond Auction (bl)	12		

☆ Low
☆ Moderate
☆ ☆ Important
☆ ☆ Very Important

 $\ensuremath{\mathbb{C}}$ 2024 MBS Live, LLC. - This newsletter is a service of $\underline{\mathsf{MarketNewsletters.com}}$.

The interest rates provided in this newsletter are national averages from independent data sources. Rate/APR terms may differ from those listed above based on the creditworthiness of the borrower. All information provided "as is" for informational purposes only, not intended for trading purposes or financial advice.

 $\label{eq:rescaled} \textbf{Read or subscribe} to my newsletter online at: \underline{http://mortgageratesupdate.com/mattstoutmortgagenavigator} and \underline{http://mortgageratesupdate.com/mattstoutmortgageratesupd$

Getting a mortgage doesn't have to be painful!

I call myself a Mortgage Navigator because I feel it is my duty to give you the best information possible, not matter what! I love making homebuyers homeowners! I've been a mortgage broker for 29 years and compare options from multiple lenders, delivering 5 🛛 rates & service. Combined with my goal based mortgage planning, my desire is to help people make the best mortgage decisions while making the process less annoying and more fun. Not sure where to start?.. give me a call at 800-340-5465 or visit www.lcanSaveMortgage to find your best options today. Be sure to check out my YouTube channel link below for more helpful mortgage information.



© 2024 MBS Live, LLC. - This newsletter is a service of <u>MarketNewsletters.com</u>.

The interest rates provided in this newsletter are national averages from independent data sources. Rate/APR terms may differ from those listed above based on the creditworthiness of the borrower. All information provided "as is" for informational purposes only, not intended for trading purposes or financial advice.

Read or subscribe to my newsletter online at: http://mortgageratesupdate.com/mattstoutmortgagenavigator