

Matt Stout
Loan Originator, Consumers Financial Mortgage
NMLS# 248427
2834 S Highland Dr Salt Lake City, UT 84106

Mobile: 801-599-5363

greenteam@icansavemoney.com

View My Website

## **Just How Much Do Stocks Matter For Rates?**

Last week we discussed the bond market paradox that has been **dominating the new year**, whereby interest rates moved lower despite stronger economic data. In a normal, boring, perfect world, interest rates AND stock prices would generally move higher when economic data is stronger and vice versa.

At present, there is a disconnect between stocks and economic data. In fact, equities markets continue to have the **worst start to a year—ever**—despite some of the best economic reports in recent memory (like the most recent jobs report which crushed estimates and ranked among the 10 best of the recovery).

The disconnect is a **pleasant surprise for interest rates**, which have been falling in concert with stocks. But it begs the question: if rates are moving lower with stocks right now, why haven't they been moving higher with stocks for the past few years?

If the Fed's response to the financial crisis reinforced any lesson about markets, it's that stocks and bonds don't always have to follow each other. This was easiest to observe when both sides of the market would respond favorably to increased accommodation from the Fed (i.e. loose monetary policy helped stocks rise and rates fall simultaneously).

But to be sure, it was **only a reminder** of something we could have already seen in the past. In fact, it's as simple as pulling up a long term chart of stock prices and 10yr Treasury yields (which generally moves in concert with mortgage rates).

### National Average Mortgage Rates



	Rate	Change	Points	
Mortgage News Daily				
30 Yr. Fixed	7.09%	+0.07	0.00	
15 Yr. Fixed	6.56%	+0.03	0.00	
30 Yr. FHA	6.62%	+0.07	0.00	
30 Yr. Jumbo	7.35%	+0.04	0.00	
5/1 ARM	7.30%	+0.06	0.00	
Freddie Mac				
30 Yr. Fixed	7.02%	-0.42	0.00	
15 Yr. Fixed	6.28%	-0.48	0.00	
Rates as of: 5/17				

#### Market Data

	Price / Yield	Change
MBS UMBS 6.0	100.38	-0.02
MBS GNMA 6.0	100.75	-0.03
10 YR Treasury	4.4379	+0.0156
30 YR Treasury	4.5782	+0.0172

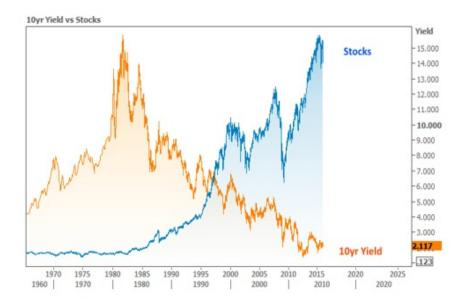
Pricing as of: 5/20 9:39AM EST

## **Recent Housing Data**

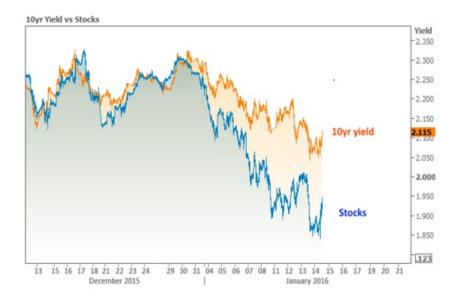
		Value	Change
Mortgage Apps	May 15	198.1	+0.51%
Building Permits	Mar	1.46M	-3.95%
Housing Starts	Mar	1.32M	-13.15%
New Home Sales	Mar	693K	+4.68%
Pending Home Sales	Feb	75.6	+1.75%
Existing Home Sales	Feb	3.97M	-0.75%
Builder Confidence	Mar	51	+6.25%

© 2024 MBS Live, LLC. - This newsletter is a service of MarketNewsletters.com.

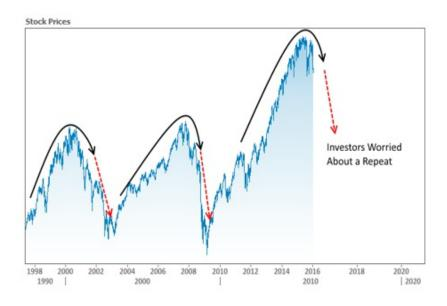
The interest rates provided in this newsletter are national averages from independent data sources. Rate/APR terms may differ from those listed above based on the creditworthiness of the borrower. All information provided "as is" for informational purposes only, not intended for trading purposes or financial advice.



There's **no trick** involved with this chart. Bond yields really did fall consistently since the early 80's while stocks exploded higher. It's only when we zoom in to much shorter time scales that we see the correlation.



The bigger the losses in stocks, the more likely bond markets are to be paying attention (i.e. falling rates), and early 2016 losses have been massive. **Why so big?** Opinions vary, but one of the easiest reasons to grasp would be that investors are worried about something like this:



If stocks are indeed headed for another long term shift like that seen in the chart above, it would make sense for investors to frantically search for places to keep their money safe. The bond market is a natural safe haven and additional buying demand in bonds is what helps rates go lower.

On a qualitative note, there's really no telling how long this paradox will last. It already seems to have taken many market participants off guard.

Housing-specific news was light this week. CoreLogic noted "remarkable improvement" in foreclosure statistics.

Black Knight had an **interesting perspective** regarding the increase in "tappable" equity likely to result in a HELOC resurgence.

Somewhat in line with the bigger-picture stock market gloominess, a **Fed Survey** found that consumers are expecting low wages and inflation to match.

On a final note, keep in mind that this is a **3-day weekend** for financial markets. Mortgage lenders will be closed on Monday in observance of Martin Luther King Jr. Day.

Subscribe to my newsletter online at: http://mortgageratesupdate.com/mattstoutmortgagenavigator

### **Recent Economic Data**

Date	Event	Actual	Forecast	Prior
Tuesday, Jan 12				
11:30AM	26-Week Bill Auction (bl)	45		
1:00PM	3-Yr Note Auction (bl)	24		
Wednesda	y, Jan 13			
7:00AM	w/e Mortgage Refinance Index	1380.4		1114.8
7:00AM	w/e MBA Purchase Index	231.1		196.2
1:00PM	10-yr Note Auction (bl)	21		
Thursday, Jan 14				

### **Event Importance:**

© 2024 MBS Live, LLC. - This newsletter is a service of MarketNewsletters.com.

The interest rates provided in this newsletter are national averages from independent data sources. Rate/APR terms may differ from those listed above based on the creditworthiness of the borrower. All information provided "as is" for informational purposes only, not intended for trading purposes or financial advice.

Date	Event	Actual	Forecast	Prior
8:30AM	w/e Continued jobless claims (ml)	2.263	2.248	2.230
8:30AM	w/e Initial Jobless Claims (k)	284	279	277
8:30AM	Dec Export prices mm (%)	-1.1	-0.5	-0.6
8:30AM	Dec Import prices mm (%)	-1.2	-1.4	-0.4
1:00PM	30-Yr Bond Auction (bl)	13		
Friday, Jan	15			
8:30AM	Jan NY Fed manufacturing	-19.37	-4.00	-4.59
8:30AM	Dec Retail sales mm (%)	-0.1	0.0	0.2
Monday, Ja	an 18	<u>'</u>	'	
12:00AM	Martin Luther King Day			
Tuesday, Ja	an 19	<u>'</u>	,	
10:00AM	Jan NAHB housing market indx	60	61	61
4:00PM	Nov Foreign buying, T-bonds (bl)	+38.4		-55.2
Wednesda	y, Jan 20			
8:30AM	Dec Building permits: number (ml)	1.232	1.200	1.282
8:30AM	Dec CPI mm, sa (%)	-0.1	0.0	0.0
8:30AM	Dec Build permits: change mm (%)	-3.9		10.4
8:30AM	Dec Core CPI mm, sa (%)	+0.1	0.2	0.2
8:30AM	Dec Housing starts number mm (ml)	1.149	1.200	1.173
8:30AM	Dec Core CPI index, sa	244.45		244.14
Thursday, .	Jan 21			
8:30AM	Jan Philly Fed Business Index	-3.5	-5.0	-10.2
Friday, Jan	22	· ·		
10:00AM	Dec Exist. home sales % chg (%)	+14.7	8.9	-10.5
10:00AM	Dec Existing home sales (ml)	5.46	5.20	4.76
Thursday,	May 19			
1:00PM	10yr TIPS Auction (bl)	11		

# Getting a mortgage doesn't have to be painful!

I call myself a Mortgage Navigator because I feel it is my duty to give you the best information possible, not matter what! I love making homebuyers homeowners! I've been a mortgage broker for 29 years and compare options from multiple lenders, delivering 5 ? rates & service. Combined with my goal based mortgage planning, my desire is to help people make the best mortgage decisions while making the process less annoying and more fun. Not sure where to start?.. give me a call at 800-340-5465 or visit www.lcanSaveMortgage to find your best options today. Be sure to check out my YouTube channel link below for more helpful mortgage information.

**Matt Stout** 



© 2024 MBS Live, LLC. - This newsletter is a service of MarketNewsletters.com.

The interest rates provided in this newsletter are national averages from independent data sources. Rate/APR terms may differ from those listed above based on the creditworthiness of the borrower. All information provided "as is" for informational purposes only, not intended for trading purposes or financial advice.

 $@\ 2024\,MBS\,Live, LLC.-This\ newsletter\ is\ a\ service\ of\ \underline{MarketNewsletters.com}.$ 

The interest rates provided in this newsletter are national averages from independent data sources. Rate/APR terms may differ from those listed above based on the creditworthiness of the borrower. All information provided "as is" for informational purposes only, not intended for trading purposes or financial advice.

Read or subscribe to my newsletter online at: <a href="http://mortgageratesupdate.com/mattstoutmortgagenavigator">http://mortgageratesupdate.com/mattstoutmortgagenavigator</a>