

Troy Evans

President, Owner, Cinch Home Loans 11576 S State St #101A Draper, UT 84020 Office: 8019994417 Mobile: 801.792.2697 Fax: 866.819.8416

troy@cinchhomeloans.com

View My Website

The Dots Put an Exclamation Point on Record-Breaking Drop in Rates

We came into this week expecting the Fed's Dot Plot to set the tone, or at least to create a good amount of movement in rates, and that's exactly what happened.

The dot plot refers to a chart that appears 4 times a year in economic projections released by the Fed. Projections are not the same as predictions, but the dots still provide the market with valuable insight as to how the Fed will change short term interest rates if the economy evolves as expected.

Specifically, the Fed sees job growth generally moderating and inflation gradually falling toward target levels. The dots essentially say "if that stuff keeps happening in the same way it has been happening, here's where we expect the Fed Funds rate to be."

The last dot plot came out with the September Fed meeting. It showed the median rate staying about 0.50% higher than the previous dot plot in June. Rates didn't love that. With support from resilient economic data, the dots were a catalyst for a push up to the highest interest rates in decades by the end of October.

Heading into this week's dot plot, we knew things would look better for rates based on recent Fed speeches and more moderate economic data over the past 2 months, but we didn't know how much better. Here's exactly how things changed for the "end of 2024" time frame most scrutinized by market participants:

National Average Mortgage Rates



| | Rate | Change | Points |
|-------------------|-------|--------|--------|
| Mortgage News I | Daily | | |
| 30 Yr. Fixed | 7.09% | +0.07 | 0.00 |
| 15 Yr. Fixed | 6.56% | +0.03 | 0.00 |
| 30 Yr. FHA | 6.62% | +0.07 | 0.00 |
| 30 Yr. Jumbo | 7.35% | +0.04 | 0.00 |
| 5/1 ARM | 7.30% | +0.06 | 0.00 |
| Freddie Mac | | | |
| 30 Yr. Fixed | 7.02% | -0.42 | 0.00 |
| 15 Yr. Fixed | 6.28% | -0.48 | 0.00 |
| Rates as of: 5/17 | | | |

Market Data

| | Price / Yield | Change |
|----------------|---------------|---------|
| MBS UMBS 6.0 | 100.40 | -0.15 |
| MBS GNMA 6.0 | 100.78 | +0.04 |
| 10 YR Treasury | 4.4223 | +0.0454 |
| 30 YR Treasury | 4.5610 | +0.0549 |

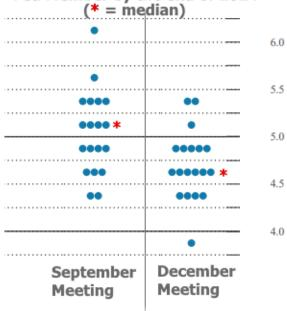
Pricing as of: 5/17 5:59PM EST

Recent Housing Data

| | | Value | Change |
|---------------------|--------|-------|---------|
| Mortgage Apps | May 15 | 198.1 | +0.51% |
| Building Permits | Mar | 1.46M | -3.95% |
| Housing Starts | Mar | 1.32M | -13.15% |
| New Home Sales | Mar | 693K | +4.68% |
| Pending Home Sales | Feb | 75.6 | +1.75% |
| Existing Home Sales | Feb | 3.97M | -0.75% |
| Builder Confidence | Mar | 51 | +6.25% |

© 2024 MBS Live, LLC. - This newsletter is a service of MarketNewsletters.com.

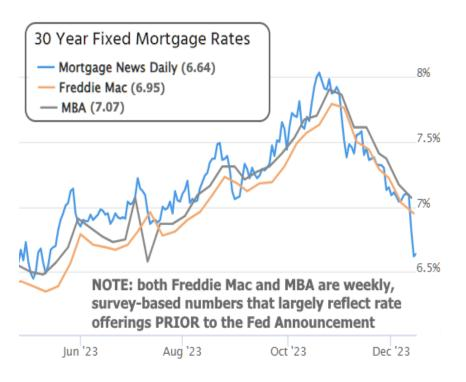




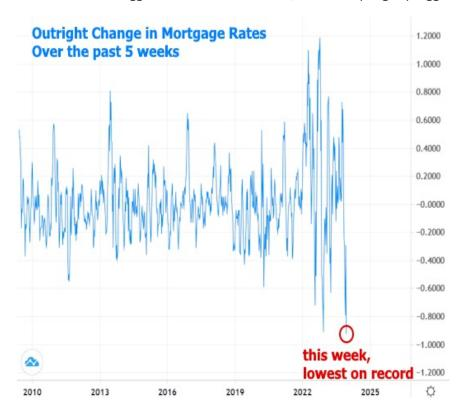
The median Fed member now sees the Fed Funds Rate at 4.625% by the end of 2024 as opposed to the 5.125% conveyed in September's dot plot. This was clearly better news than the market was expecting because here's what rates did when it came out:



2yr Treasury yields have more in common with near-term Fed Funds Rate expectations while 10yr yields move more like mortgage rates. Speaking of mortgage rates, they had quite a week, although you'd only know it by looking at actual daily averages such as the Mortgage News Daily index as opposed to weekly surveys that don't yet reflect the huge drop in the 2nd half of the week.



While Freddie Mac's rate index fell by bigger amounts in the 1980s on a few occasions, this is the biggest 5 week drop on record for the MND index. The following chart shows the 5-week change in rates. In other words, the drop that began in November is the biggest we've seen in decades, even if only slightly bigger than the drop seen last year.



© 2024 MBS Live, LLC. - This newsletter is a service of MarketNewsletters.com.

In addition to the dot plot, Fed Chair Powell mentioned that the Fed had begun to discuss rate cuts. It's important to keep in mind that Powell has also been clear that the Fed could actually hike rates again if inflation were to pick back up. He's also been clear in saying that inflation would need to keep moving lower in order to make rate cuts a reality. As far as this week's Consumer Price Index (CPI) data was concerned, we're on the path, but still far from the destination.



We won't get CPI again until the new year. Moreover, we won't get much by way of other relevant economic data before then either. Combine that with the typical decline in trader participation in late December and it's not unfair to say the jury is pretty much out for the next few weeks. Rates may ebb and flow a bit, but the important decisions are on hold until big-ticket data and more robust participation return after the holiday break.

Subscribe to my newsletter online at: http://mortgageratesupdate.com/troyevans

Recent Economic Data

| Date | Event | Actual | Forecast | Prior |
|-----------------|------------------------|--------|----------|-------|
| Monday, Dec 11 | | | | |
| 11:30AM | 3-Yr Note Auction (bl) | 50 | | |
| Tuesday, Dec 12 | | | | |
| 8:30AM | Nov y/y CORE CPI (%) | 4% | 4% | 4% |
| 8:30AM | Nov m/m CORE CPI (%) | 0.3% | 0.3% | 0.2% |

Event Importance:

No Stars = Insignificant
Low
Moderate

★ Important
★ Very Important

© 2024 MBS Live, LLC. - This newsletter is a service of MarketNewsletters.com.

| Wednesday, Dec 13 7:00AM Dec/08 MBA Purchase Index | 149.6 | | |
|--|--------|--------|--------|
| 7,007,11 200,001 127,11 0101000 111007 | 149.6 | | |
| 7.00 AM Dec/00 MDA Defilied | | | 144.5 |
| 7:00AM Dec/08 MBA Refi Index | 445.8 | | 373.3 |
| 8:30AM Nov Core Producer Prices MM (%) | 0% | 0.2% | 0% |
| 8:30AM Nov Core Producer Prices YY (%) | 2% | 2.2% | 2.4% |
| 2:00PM Fed Interest Rate Decision | 5.5% | 5.5% | 5.5% |
| 2:00PM FOMC Economic Projections | | | |
| 2:30PM Fed Press Conference | | | |
| Thursday, Dec 14 | | | |
| 8:30AM Nov Import prices mm (%) | -0.4% | -0.8% | -0.8% |
| 8:30AM Dec/09 Jobless Claims (k) | 202K | 220K | 220K |
| 8:30AM Nov Retail Sales (%) | 0.3% | -0.1% | -0.1% |
| Friday, Dec 15 | | | |
| 8:30AM Dec NY Fed Manufacturing | -14.5 | 2 | 9.1 |
| 9:15AM Nov Industrial Production (%) | 0.2% | 0.3% | -0.6% |
| 9:45AM Dec S&P Global Services PMI | 51.3 | 50.6 | 50.8 |
| Monday, Dec 18 | | | |
| 10:00AM Dec NAHB housing market indx | 37 | 36 | 34 |
| Tuesday, Dec 19 | | | |
| 8:30AM Nov Housing starts number mm (ml) | | | 1.372M |
| Wednesday, Dec 20 | | • | |
| 7:00AM Dec/15 MBA Refi Index | | | |
| 7:00AM Dec/15 MBA Purchase Index | 148.7 | | 149.6 |
| 10:00AM Nov Existing home sales (ml) | 3.82M | 3.77M | 3.79M |
| Thursday, Dec 21 | | | |
| 8:30AM Dec Philly Fed Business Index | -10.5 | -3 | -5.9 |
| 8:30AM Q3 GDP (%) | 4.9% | 5.2% | 2.1% |
| 8:30AM Dec/16 Jobless Claims (k) | 205K | 215K | 202K |
| Friday, Dec 22 | | | |
| 7:30AM Nov Building permits: number (ml) | 1.467M | | 1.498M |
| 8:30AM Nov Core PCE (m/m) (%) | 0.1% | 0.2% | 0.2% |
| 8:30AM Nov Core PCE Inflation (y/y) (%) | 3.2% | 3.3% | 3.5% |
| 8:30AM Nov Durable goods (%) | 5.4% | 2.2% | -5.4% |
| 10:00AM Nov New Home Sales (ml) | 0.59M | 0.685M | 0.679M |
| 10:00AM Dec U Mich conditions | 73.3 | 74 | 68.3 |
| 10:00AM Dec Consumer Sentiment (ip) | 69.7 | 69.4 | 61.3 |
| 2:00PM Christmas Early Close | | | |
| Wednesday, Jan 10 | | | |
| 1:00PM 10-yr Note Auction (bl) | 37 | | |

 $\ \odot$ 2024 MBS Live, LLC. - This newsletter is a service of $\ \underline{\mathsf{MarketNewsletters.com.}}$

The interest rates provided in this newsletter are national averages from independent data sources. Rate/APR terms may differ from those listed above based on the creditworthiness of the borrower. All information provided "as is" for informational purposes only, not intended for trading purposes or financial advice.

Read or subscribe to my newsletter online at: http://mortgageratesupdate.com/troyevans

| Date | Event | Actual | Forecast | Prior |
|-------------------|-------------------------|--------|----------|-------|
| Thursday, Jan 11 | | | | |
| 1:00PM | 30-Yr Bond Auction (bl) | 21 | | |
| Wednesday, Jan 17 | | | | |
| 1:00PM | 20-Yr Bond Auction (bl) | 13 | | |

 $@ \ 2024 \ MBS \ Live, LLC. - This newsletter is a service of \underline{MarketNewsletters.com}. \\$