

Matt Stout
Loan Originator, Consumers Financial Mortgage
NMLS# 248427
2834 S Highland Dr Salt Lake City, UT 84106

Mobile: 801-599-5363

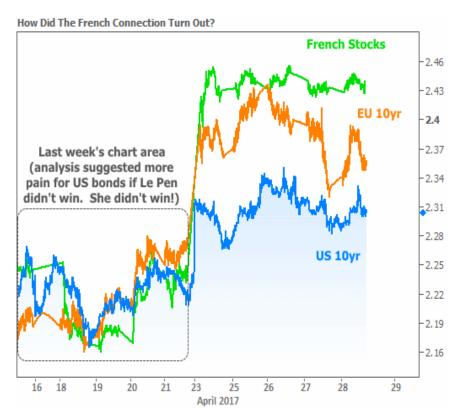
greenteam@icansavemoney.com

View My Website

# Politics and Policy Put Markets Back on The Fence

Heading into last weekend, financial markets were eagerly awaiting French election results, as well as more info on the Trump administration's tax reform plan. While the market reaction wasn't much of a surprise, it leaves us in an **uncertain position** ahead of next week's Fed announcement.

The previous newsletter noted that markets were largely ready for Le Pen to fall short of an outright victory, but that the confirmation would be worth some extra pain for rates. The following chart shows how that pain played out.



At first glance, it's fair to derive some **optimism** from the fact that European markets (which pulled rates higher) were unable to move much higher this week. In other words, the green and orange lines in the chart above were generally flat after Monday's initial spike. But if we look at a longer-term comparison between US and EU rates, **caution** might be more appropriate than optimism.

# **National Average Mortgage Rates**



	Rate	Change	Points
Mortgage News	Daily		
30 Yr. Fixed	7.45%	-0.07	0.00
15 Yr. Fixed	6.86%	-0.05	0.00
30 Yr. FHA	6.95%	-0.05	0.00
30 Yr. Jumbo	7.64%	-0.04	0.00
5/1 ARM	7.50%	-0.05	0.00
Freddie Mac			
30 Yr. Fixed	7.17%	-0.27	0.00
15 Yr. Fixed	6.44%	-0.32	0.00
Rates as of: 4/26			

#### Market Data

	Price / Yield	Change
MBS UMBS 6.0	99.37	+0.30
MBS GNMA 6.0	100.35	+0.27
10 YR Treasury	4.6645	-0.0394
30 YR Treasury	4.7739	-0.0400
Pricing as of: 4/26 5:05PM EST		

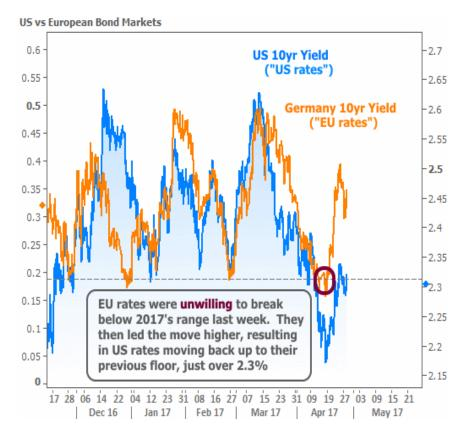
# **Recent Housing Data**

		Value	Change
Mortgage Apps	Apr 24	196.7	-2.67%
Building Permits	Mar	1.46M	-3.95%
Housing Starts	Mar	1.32M	-13.15%
New Home Sales	Mar	693K	+4.68%
Pending Home Sales	Feb	75.6	+1.75%
Existing Home Sales	Feb	3.97M	-0.75%
Builder Confidence	Mar	51	+6.25%

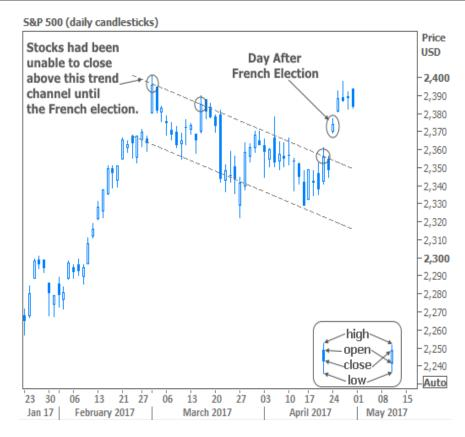
© 2024 MBS Live, LLC. - This newsletter is a service of MarketNewsletters.com.

The interest rates provided in this newsletter are national averages from independent data sources. Rate/APR terms may differ from those listed above based on the creditworthiness of the borrower. All information provided "as is" for informational purposes only, not intended for trading purposes or financial advice.

Whereas US rates were able to break below 2017's range, EU rates experienced a **definitive bounce**. The next chart shows US and German 10yr yields/rates (because Germany is the EU's biggest economy, its rates serve as the EU benchmark). If EU rates remain unwilling to break below the dotted line, it will be hard for US rates to make rapid progress.



Of course, EU rates aren't the only consideration for US bond markets. The stock market also shifted in a way that might make things **tougher for bonds**. Stocks had been losing ground over the past 2 months--especially since the mid-March healthcare bill snafu. This week, however, they bounced higher, decisively breaking their trend of "lower highs" seen in the following chart.



We might take the stock breakout with a **grain of salt** for a few reasons. First of all, it's earnings season, which often provides some extra levity. From a technical perspective, the S&P (the index of choice among traders) was **unable** to break above March 1st's all-time highs. If that ceiling remains intact, stock traders will increasingly think about checking out the lower side of the range. To whatever extent that happens, bond markets would reap some of the benefits of the money flowing out of stocks (more bond buying = lower rates).

For now though, bonds/rates are on the proverbial fence. Actually, it might be more appropriate to think of rates as being "in between floors" of the building that contains all rate movement. In terms of 10yr Treasury yields, 2.31% was a solid floor for months. Rates tore a hole in that floor and fell through in April, hitting the next floor of 2.17% before picking themselves up and deciding what to do next.

When rates tear holes in floors/ceilings, they often return to patch things up. That's where we are now (right around 2.30%). **The big question** is what side of the floor/ceiling we'll end up on after the repair is complete.

Next week's Fed announcement stands a good chance to be the deciding factor. Although the Fed is not expected to hike rates at this particular meeting, investors will be tuned in to any minor verbiage changes for clues as to June's rate hike probabilities. Of particular interest is whether or not the Fed makes any changes to its policy of **reinvesting** proceeds from its bond holdings back into bond markets (reinvestments are good for rates). We know this is coming, but we don't know when.

#### **Housing-Specific News**

For all of the uncertainty and anxiety in financial markets, housing data served as a bright spot this week. The Census Bureau reported a surge in March's New Home Sales, very nearly **matching the post-crisis high**. The more timely Pending Home Sales index lost some ground, but remains in great shape in the bigger picture--especially considering that "tight inventory" is the biggest limiting factor at the moment.

© 2024 MBS Live, LLC. - This newsletter is a service of MarketNewsletters.com.

The interest rates provided in this newsletter are national averages from independent data sources. Rate/APR terms may differ from those listed above based on the creditworthiness of the borrower. All information provided "as is" for informational purposes only, not intended for trading purposes or financial advice.

Read or subscribe to my newsletter online at: http://mortgageratesupdate.com/mattstoutmortgagenavigator

The MBA's refi index responded to last week's lower rates and three of the major **home price reports** (Black Knight, FHFA, and CoreLogic) showed the expected cooling of home price appreciation has yet to arrive.

There was even good news in terms of underwriting guidelines as Fannie Mae released several updates aimed at making it easier for potential homeowners with student loan debt to qualify for mortgages.

Subscribe to my newsletter online at: http://mortgageratesupdate.com/mattstoutmortgagenavigator

#### **Recent Economic Data**

Date	Event	Actual	Forecast	Prior	
Tuesday, Apr 25					
9:00AM	Feb CaseShiller 20 mm SA (%)	+0.7	0.8	0.9	
9:00AM	Feb Monthly Home Price yy (%)	6.4		5.7	
9:00AM	Feb CaseShiller 20 yy (%)	+5.9	5.7	5.7	
10:00AM	Mar New home sales chg mm (%)	+5.8	-0.8	6.1	
10:00AM	Mar New home sales-units mm (ml)	0.621	0.583	0.592	
10:00AM	Apr Consumer confidence	120.3	122.5	125.6	
1:00PM	2-Yr Note Auction (bl)		26		
Wednesday, Apr 26					
7:00AM	w/e Mortgage Market Index	406.2		395.6	
7:00AM	w/e MBA Purchase Index	236.0		238.3	
7:00AM	w/e Mortgage Refinance Index	1365.8		1274.5	
1:00PM	5-Yr Note Auction (bl)	34			
Thursday, Apr 27					
8:30AM	Mar Durable goods (%)	+0.7	1.2	1.8	
8:30AM	Mar Nondefense ex-air (%)	+0.2	0.5	-0.1	
8:30AM	w/e Initial Jobless Claims (k)	257	247	244	
8:30AM	w/e Continued jobless claims (ml)	1.988	2.000	1.979	
10:00AM	Mar Pending sales change mm (%)	-0.8	-1.0	5.5	
1:00PM	7-Yr Note Auction (bl)	28			
Friday, Apr 28					
8:30AM	Q1 Employment Wages qq (%)	+0.8		0.5	
8:30AM	Q1 GDP Advance (%)	+0.7	1.2	2.1	
9:45AM	Apr Chicago PMI	58.3	56.4	57.7	
10:00AM	Apr U Mich Sentiment Final (ip)	97.0	98.0	98.0	

### **Event Importance:**

No Stars = Insignificant
Low
Moderate
Important
Very Important

# Getting a mortgage doesn't have to be painful!

I call myself a Mortgage Navigator because I feel it is my duty to give you the best information possible, not matter what! I love making homebuyers homeowners! I've been a mortgage broker for 29 years and compare options from multiple lenders, delivering 5 ? rates & service. Combined with my goal based mortgage planning, my desire is to help people make the best mortgage decisions while making the process less annoying and more fun. Not sure where to start?.. give me a call at 800-340-5465 or visit www.lcanSaveMortgage to find your best options today. Be sure to check out my YouTube channel link below for more helpful mortgage information.

**Matt Stout** 

