US Housing Market Weekly



Brad Belcher

Owner/Independent Mortgage Broker, Elite Mortgage LLC 572862

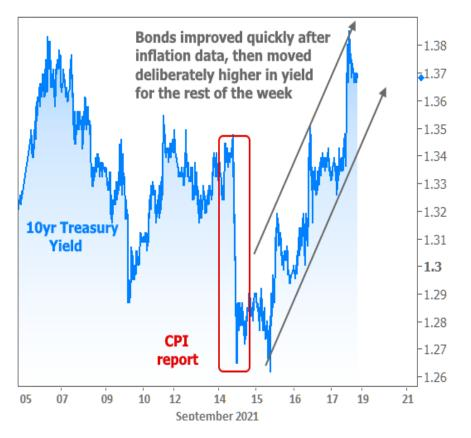
3943 Hwy 54 Owensboro, Kentucky 42303

Rates at 2-Month Highs; Big Changes For Investor/2nd Home Loans

Mortgage rates ended the week at the **highest** levels in roughly 2 months as investors moved to the sidelines ahead of next week's Fed announcement.

In other words, investors sold bonds (among other things) and in the bond market, selling pressure means lower prices and higher rates, all other things being equal.

Despite the poor finish, things **started** out well enough. The Consumer Price Index (CPI), a key inflation report, came out lower than expected on Tuesday. With inflation being an important consideration for the bond market at the moment, the reaction was obvious. Unfortunately, it was also short-lived.



If we add S&P futures to the chart above, we can see that stocks were also generally moving to the sidelines (i.e. **more sellers** than buyers).

Office: 270-570-2237 Mobile: 270-570-2237 Fax: 800-278-4062 bbelcher@elitemortgagerates.com View My Website

National Average Mortgage Rates



Mortgage News Daily

inor igage inclusion	Jany		
30 Yr. Fixed	7.44%	+0.01	0.00
15 Yr. Fixed	6.85%	+0.01	0.00
30 Yr. FHA	6.92%	+0.02	0.00
30 Yr. Jumbo	7.62%	0.00	0.00
5/1 ARM	7.41%	+0.01	0.00
Freddie Mac			
30 Yr. Fixed	7.10%	-0.34	0.00
15 Yr. Fixed	6.39%	-0.37	0.00
Rates as of: 4/19			

Market Data

	Price / Yield	Change
MBS UMBS 6.0	99.28	-0.01
MBS GNMA 6.0	99.99	-0.07
10 YR Treasury	4.6217	-0.0048
30 YR Treasury	4.7194	-0.0124
Pricing as of: 4/19 1:10PM EST		

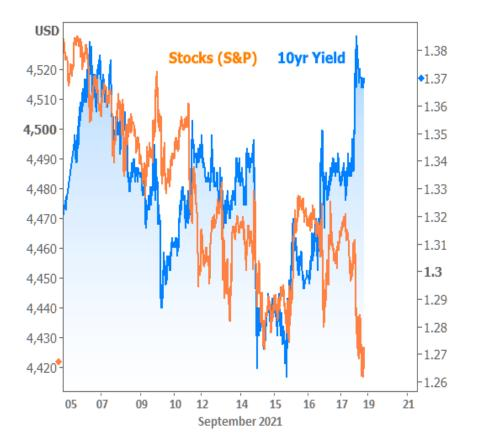
Recent Housing Data

		Value	Change
Mortgage Apps	Apr 17	202.1	+3.27%
Building Permits	Mar	1.46M	-3.95%
Housing Starts	Mar	1.32M	-13.15%
New Home Sales	Feb	662K	+0.15%
Pending Home Sales	Feb	75.6	+1.75%
Existing Home Sales	Feb	3.97M	-0.75%
Builder Confidence	Mar	51	+6.25%

© 2024 MBS Live, LLC. - This newsletter is a service of MarketNewsletters.com.

The interest rates provided in this newsletter are national averages from independent data sources. Rate/APR terms may differ from those listed above based on the creditworthiness of the borrower. All information provided "as is" for informational purposes only, not intended for trading purposes or financial advice.

US Housing Market Weekly



While there is never one singular motivation for stocks and bonds, they definitely share a concern for Fed policy. With next week bringing an **important** policy announcement from the Fed, it would make sense to see investors circling the wagons in preparation.

With a specific eye on the bond market, this preparation has arguably been going on for some time. The result is the consolidation pattern seen in the following chart. The green line simply marks the calendar date of next week's Fed announcement.

© 2024 MBS Live, LLC. - This newsletter is a service of MarketNewsletters.com.

The interest rates provided in this newsletter are national averages from independent data sources. Rate/APR terms may differ from those listed above based on the creditworthiness of the borrower. All information provided "as is" for informational purposes only, not intended for trading purposes or financial advice.



In the chart above, the inception of the pattern is **no coincidence**. It began after the strong jobs report in early August. The labor market is a key consideration for the Fed, and some Fed members were on record saying it would only take one more report like the one in early August to justify a shift toward tighter policy (i.e. not good for rates).

The next report arrived on September 3rd and once again, rates pushed up to the near-term **ceiling** marked by 10yr Treasury yields in the 1.37-1.38 range. Now at the end of this week, we're back at the same ceiling levels.

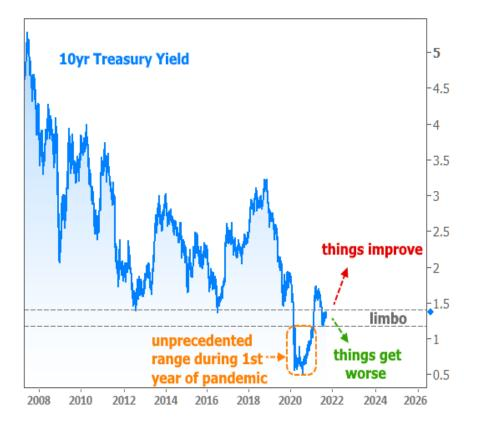
Bonds haven't been eager to break that ceiling because the conditions that warrant more austerity from the Fed **haven't been met yet**. Chair Powell has said on many occasions that the labor market has more progress to make before the Fed will begin to taper its rate-friendly bond purchases.

In addition, the Fed would like to see how covid and the economy are interacting after the start of the new school year, and it's **just a bit too soon** to draw any sweeping conclusions.

The longer-term chart conveys the sense of limbo for rates (10yr Treasury yields are widely used as a benchmark for other rates like mortgages). They're neither in the ultra-low zone associated with the first year of the pandemic, nor are they back into the pre-covid range. That said, they're **likely to pick a side** in the coming weeks--perhaps as early as next week.

© 2024 MBS Live, LLC. - This newsletter is a service of MarketNewsletters.com.

The interest rates provided in this newsletter are national averages from independent data sources. Rate/APR terms may differ from those listed above based on the creditworthiness of the borrower. All information provided "as is" for informational purposes only, not intended for trading purposes or financial advice.



In other news this week, the FHFA and Treasury made a **big announcement** that affects certain mortgage scenarios. This goes back to earlier changes that we discussed in previous newsletters **HERE** and **HERE**. The biggest impacts were seen in loans for investment properties and 2nd homes.

To make a **long story** short, the regulatory changes (which forced many lenders to raise rates significantly for those loans) have been rescinded for at least a year. The implication is that those lenders can begin lowering the cost for those loans. The timing and magnitude of that process will vary depending on the lender. Either way, please be sure to note that this does not impact a vast majority of mortgages tied to owner-occupied properties.

Subscribe to my newsletter online at: http://mortgageratesupdate.com/elitemortgage

Recent Economic Data

Date	Event	Actual	Forecast	Prior
Tuesday, S	Tuesday, Sep 14			
8:30AM	Aug Consumer Price Index (CPI) (%)	0.3	0.4	0.5
8:30AM	Aug Core CPI (Annual) (%)	4.0	4.2	4.3
Wednesday, Sep 15				
7:00AM	w/e MBA Purchase Index	277.9		258.4
7:00AM	w/e MBA Refi Index	3185.6		3292.1
8:30AM	Sep NY Fed Manufacturing	34.30	18.00	18.30
9:15AM	Aug Industrial Production (%)	0.4	0.4	0.9
Thursday, Sep 16				

Event Importance:

No Stars = Insignificant

- C Low
- \star Moderate
- 🗙 🗙 Important
- 🕇 📩 Very Important

© 2024 MBS Live, LLC. - This newsletter is a service of <u>MarketNewsletters.com</u>.

The interest rates provided in this newsletter are national averages from independent data sources. Rate/APR terms may differ from those listed above based on the creditworthiness of the borrower. All information provided "as is" for informational purposes only, not intended for trading purposes or financial advice.

US Housing Market Weekly

Date	Event	Actual	Forecast	Prior
8:30AM	Aug Retail Sales (%)	0.7	-0.8	-1.1
8:30AM	Sep Philly Fed Business Index	30.7	18.8	19.4
8:30AM	w/e Jobless Claims (k)	332	320	310
10:00AM	Jul Business Inventories (%)	0.5	0.5	0.8
Friday, Sep	o 17			
10:00AM	Sep 5yr Inflation Outlook (%)	2.9		2.9
10:00AM	Sep 1yr Inflation Outlook (%)	4.7		4.6
10:00AM	Sep Consumer Sentiment	71.0	72.0	70.3
Monday, S	Monday, Sep 20			
10:00AM	Sep NAHB housing market indx	76	74	75
Tuesday, S	ep 21			
8:30AM	Aug House starts mm: change (%)	+3.9		-7.0
8:30AM	Aug Housing starts number mm (ml)	1.615	1.555	1.534
8:30AM	Aug Building permits: number (ml)	1.728	1.600	1.630
8:30AM	Aug Build permits: change mm (%)	6.0		2.3
Wednesda	y, Sep 22			
7:00AM	w/e MBA Purchase Index	283.9		277.9
7:00AM	w/e MBA Refi Index	3391.1		3185.6
10:00AM	Aug Existing home sales (ml)	5.88	5.89	5.99
10:00AM	Aug Exist. home sales % chg (%)	-2.0		2.0
2:00PM	N/A FOMC rate decision (%)	0 - 0.25	0.125	0.125
Thursday, Sep 23				
9:45AM	Sep Markit Composite PMI	54.5	58.3	55.4
10:00AM	Aug Leading index chg mm (%)	+0.9	0.7	0.9
Friday, Sep 24				
10:00AM	Aug New Home Sales (%) (%)	+1.5		1.0
10:00AM	Aug New Home Sales (ml)	0.740	0.714	0.708

© 2024 MBS Live, LLC. - This newsletter is a service of <u>MarketNewsletters.com</u>.

The interest rates provided in this newsletter are national averages from independent data sources. Rate/APR terms may differ from those listed above based on the creditworthiness of the borrower. All information provided "as is" for informational purposes only, not intended for trading purposes or financial advice.

September 17, 2021

Welcome to Elite Mortgage!

Welcome to Elite Mortgage!

Our Unique Boutique Mortgage Experience combines elite licensed mortgage professionals, incomparable service, a full array of mortgage products with the most competitive rates in the industry. At Elite Mortgage you're a client, not a number!

We know that each customer has specific needs, so we strive to meet those specific needs with a wide array of products, investment tools, mortgages and best of all quality service and individual attention.

Today's technology is providing a more productive environment to work in. For example, through our website, you can submit a complete on-line, secure loan application or pre-qualify for a home loan. You may also evaluate your different financing options by using our interactive calculators and going over various mortgage scenarios.

Brad Belcher

© 2024 MBS Live, LLC. - This newsletter is a service of <u>MarketNewsletters.com</u>.

The interest rates provided in this newsletter are national averages from independent data sources. Rate/APR terms may differ from those listed above based on the creditworthiness of the borrower. All information provided "as is" for informational purposes only, not intended for trading purposes or financial advice.